PUBLISHED VERSION

Bennett AL, Wichmann M, Chi JK, Andrews JM and Bampton PA

Rural inflammatory bowel disease care in Australia: disease outcomes and perceived barriers to optimal care

Health systems and policy research, 2015; 2(2):1-10

© Under License of Creative Commons Attribution 3.0 License

Originally Published at: http://dx.doi.org/10.21767/2254-9137.100018

PERMISSIONS

http://creativecommons.org/licenses/by/3.0/



Attribution 3.0 Unported (CC BY 3.0)

This is a human-readable summary of (and not a substitute for) the license. Disclaimer.

You are free to:

Share — copy and redistribute the material in any medium or format



Adapt — remix, transform, and build upon the material for any purpose, even commercially.

The licensor cannot revoke these freedoms as long as you follow the license terms.

Under the following terms:



Attribution — You must give appropriate credit, provide a link to the license, and indicate if changes were made. You may do so in any reasonable manner, but not in any way that suggests the licensor endorses you or your use.

No additional restrictions — You may not apply legal terms or <u>technological measures</u> that legally restrict others from doing anything the license permits.

6 June, 2017

http://hdl.handle.net/2440/105677

Health Systems and Policy Research ISSN 2254-9137

Vol. 2 No. 2: 16

iMedPub Journals https://www.imedpub.com

DOI: 10.21767/2254-9137.100018

Rural Inflammatory Bowel Disease Care in Australia: Disease Outcomes and Perceived Barriers to Optimal Care

Abstract

Background: This study aimed to describe and compare disease outcomes in rural patients with Inflammatory Bowel Disease (IBD), review perspectives regarding barriers to optimal rural IBD care and define non-gastroenterologist healthcare practitioners' exposure to and knowledge of IBD.

Method and Materials: Rural patients who had previously completed an IBD questionnaire were identified from a tertiary hospital IBD database and matched for disease, age and gender to metropolitan patients from this same database. A further rural IBD cohort was identified from a rural general practice database in Mount Gambier, South Australia. These patients were invited to complete the same IBD questionnaire relating to disease characteristics and a further questionnaire relating to perceived barriers to optimal care. A questionnaire was also sent to rural healthcare practitioners seeking perspectives on IBD practice, knowledge of IBD management and perceived barriers to care for rural IBD patients.

Results: No statistically significant difference was found between rural and metropolitan IBD patients identified on the database. Thirty-three Mount Gambier rural patients returned questionnaires (response rate 30%). No significant difference was found between the Mount Gambier rural cohort and the IBD database metropolitan cohort for the majority of disease complications and outcomes; however variance in medication use and access to imaging was found. A total of 233 healthcare practitioners completed questionnaires (response rate 21%). The majority of rural practitioners felt comfortable with managing IBD, yet 80% of general practitioners felt uncomfortable using immunomodulators. Disease knowledge using a validated tool appeared satisfactory. Teleconferencing and information sessions were suggested as possible interventions to overcome the identified barriers.

Conclusion: No statistically significant differences in the rate of patient reported disease complications were found. A variance of practice with respect to methotrexate, iron replacement and hydrocortisone therapy and use of MRI was noted. Descriptive data regarding perceived barriers in addition to these findings will help guide future interventions to enable equality of care for patients with IBD living in regional and remote locations.

Keywords: Inflammatory bowel disease, Crohn's disease, Ulcerative colitis, Rural health, Gastroenterology

Received: November 24, 2015; **Accepted:** December 22, 2015; **Published:** December 24, 2015

Bennett AL^{1,2}, Wichmann M³, Chin JK⁴, Andrews JM⁵ and Bampton PA⁶

- Gastroenterology Research Fellow, Department of Gastroenterology and Hepatology, Flinders Medical Centre, Flinders Drive, Bedford Park SA 5042, Australia
- 2 Gastroenterology Research Fellow, Department of Gastroenterology and Hepatology, Royal Adelaide Hospital, North Terrace, Adelaide SA 5000, Australia
- 3 General Surgeon, Department of Surgery, Mt Gambier Hospital, 276-300 Wehl Street North, Mount Gambier SA 5290, Australia
- 4 Gastroenterology Registrar, Department of Gastroenterology and Hepatology, Flinders Medical Centre, Flinders Drive, Bedford Park SA 5042, Australia
- 5 Head of Inflammatory Bowel Disease Services, Department of Gastroenterology and Hepatology, Royal Adelaide Hospital, North Terrace, Adelaide SA 5000, Australia
- 6 Head of Luminal Gastroenterology, Department of Gastroenterology and Hepatology, Flinders Medical Centre, Flinders Drive, Bedford Park SA 5042, Australiay

Corresponding author:

Alice Louise Bennetti

■ Alicebennett14@hotmail.com

Gastroenterology Research Fellow, Department of Gastroenterology and Hepatology, Flinders Medical Centre, Flinders Drive, Bedford Park SA 5042, Australia.

Citation: Bennett AL, Wichmann M, Chin JK, et al.Rural Inflammatory Bowel Disease Care in Australia: Disease Outcomes and Perceived Barriers to Optimal Care. Health Syst Policy Res. 2015, 2:2.

Introduction

Inflammatory Bowel Disease (IBD) is a common disease in western countries [1] and is often associated with high morbidity and a reduction in health related quality of life [2]. In Australia around 61,000 people were affected in 2005 and with an increasing prevalence [3] it stands to be a major workload burden for the health care system and a global economic burden. Whilst IBD is reported to be more common in some urban areas [4-8], a significant proportion of IBD patients live in rural areas. There is evidence that these patients have to access their care from urban centres, with one such centre reporting that over 40% of their patients on biological therapies live in rural locations [9].

Because of the complexity of IBD, along with the high morbidity, chronicity and the potential for complications, close and continued collaboration between patients and specialist medical care and other holistic, multi-disciplinary facilities is vital [3]. Challenges in obtaining optimal care for patients with IBD are encountered on a day-to-day basis in tertiary centres [10]; however, additional distance-related obstacles exist in the rural setting [11], which have the potential to influence disease outcomes.

Despite multiple studies documenting differences in health outcomes and survival rates between rural and urban patients in a number of diseases, minimal published data exists regarding the relative level of disease burden in rural patients with IBD compared to their urban counterparts. There is little known with respect to rural healthcare professionals' knowledge of and exposure to IBD. Patient and health practitioner perceptions of barriers to optimal care in the rural setting have also not been previously described.

This study therefore aimed to firstly describe the disease burden and treatment experience of IBD in patients living in a rural area as compared to metropolitan locations. We then aimed to identify the level of IBD exposure among rural practitioners and their attitudes to and knowledge of IBD care and to identify any perceived barriers to the care and management of patients in the rural setting compared with their urban counterparts.

Methods

Overview: This cross-sectional study was conducted in three parts:

- Firstly, disease outcomes were compared between IBD patients living in rural as compared to metropolitan locations within an existing IBD database at a metropolitan teaching hospital. To determine whether any possible difference in outcomes might be a reflection of referral bias or real, these data were subsequently compared to a second rural IBD cohort gathered from a clinical database at a large rural General Practice (GP) site.
- Secondly, the rural IBD patient cohort (identified via the rural GP practice) was surveyed regarding patient perspectives on the potential barriers to optimal care of rural IBD patients.
- Finally, rural healthcare practitioners (HCPs) who care for rural IBD patients and IBD nurses were identified and surveyed regarding their knowledge of and attitude to rural IBD care and

their perspectives on the potential barriers to optimal care of rural IBD patients.

IBD Outcomes

An existing Southern Adelaide IBD database held at Flinders Medical Centre (FMC) (a 580 bed public teaching hospital servicing the southern population of Adelaide and major regional rural centres) was reviewed and two cohorts (rural and metropolitan) were obtained. Cohorts were matched for diagnosis, age and gender. Patients on this database had previously consented to participate in IBD research. Disease characteristics and disease outcomes were extracted from a previously completed survey, titled 'Inflammatory Bowel Disease Survey' (Appendix 1). Questions related to disease severity, medication use, investigations, surgical interventions and complications.

The second rural IBD GP based cohort was collected from Mount Gambier, South Australia (SA). This location was chosen as it does not have a resident gastroenterologist and is located a significant distance (440 km) from the nearest Adelaide tertiary hospital. One large GP practice was contacted and agreed to participate in patient recruitment. Following interrogation of their database, patients with a diagnosis of IBD were identified and invited to participate by completing the same questionnaire as the existing Southern Adelaide patients. Questionnaires were posted accompanied by a letter of invitation, information sheet, consent form and opt-out form. A reminder letter was sent at 2 months except for "return to senders" and opts-out candidates. All completed surveys were de-identified.

Patient perspectives

The IBD cohort from Mount Gambier was asked to complete a second survey titled 'Perceived barriers to IBD care in the rural setting'. These questions related to their perception(s) of current barriers the optimal care of rural IBD patients (Appendix 2). This survey was identical to Section C of the Rural Practitioner survey (referred to below).

Rural practitioner IBD exposure and perspectives

An invitation to participate via completion of a questionnaire was sent out to 1,130 Australian rural surgeons and physicians, SA rural GPs and metropolitan Australian IBD nurses. Rural was defined as practicing in an area with a Rural, Remote and Metropolitan Areas (RRMA) classification [12] of 3 or above. Consequently capital cities (RRMA 1) and other metropolitan centres with urban population of >100,000 (RRMA 2) were not included. Australian IBD nurses who are metropolitan based but often involved in assisting in the management of rural patients9, were identified through their contact list and invited to participate via email. Australian rural surgeons were identified using a list of attendees at the Annual Rural Provincial Surgeons meeting over the last 5 years and contacted via email. Australian rural physicians and SA rural GPs were identified through a Pharmaceutical company's commercial database Janssen database and were contacted via mail. For all HCPs, if no reply was received, reminder letters were sent after 2 weeks and 2 months. Questionnaires were completed and returned via mail or online.

The questionnaire (Appendix 3) was divided into three sections. Section A sought information regarding IBD exposure and service provision, interest in IBD and attitudes towards current IBD speciality services. Section B examined the level of IBD knowledge (via previously validated questionnaire [13]. Section C investigated perceived barriers to optimal care of rural IBD patients. Overall level of rural health care and barriers experienced compared with metropolitan care formed the basis of questions with the final questions relating to suggested solutions. Return of a completed questionnaire was taken as consent.

Data analysis

IBD knowledge and attitudes were compared and assessed using appropriate statistics (Mann-Whitney). The reported perceived barriers to care by rural patients and health care providers were reviewed for common themes within each group.

Ethics approval

The study was approved by the Southern Adelaide Clinical Human Research Ethics Committee.

Results

IBD outcomes

A review of the FMC IBD database identified 53 rural IBD patients and sixty six metropolitan patients in the comparison cohort. No statistically significant differences were found in disease characteristics or outcomes between cohorts (Table 1).

Interrogation of the Mount Gambier GP practice data base found 114 patients with a diagnosis of IBD. There were 17 optouts and 4 return-to-senders. Thirty three people returned the initial disease outcomes survey (response rate 30%) with results outlined in (Table 2).

No statistically significant differences were found in disease type, presence and duration of symptoms, extra-intestinal manifestations of IBD, number of hospitalizations or previous surgery between the Mount Gambier rural cohort and metropolitan FMC cohort. The majority of both cohorts had a colonoscopy as part of their diagnostic work up but a statistically significant larger proportion of metropolitan patients had a small bowel x-ray (26/66 vs 3/33 p=0.002) and MRI (19/66 vs 1/33 p=0.003). There was no statistically significant difference in investigation usage throughout the course of their disease. The majority of metropolitan patients (54/66, 82%) were diagnosed by a gastroenterologist, which was significantly higher than the Mount Gambier rural cohort (12/33, 36%). Statistically significant differences were found in medication use in methotrexate (Mount Gambier rural cohort 1/33 3% vs metropolitan FMC cohort 18/66 31% p=0.001) and hydrocortisone (Mount Gambier rural cohort 6/33 (18%) vs metropolitan FMC cohort 35/66 (53%) p=0.001). Furthermore, a greater usage of infliximab was noted in the metropolitan cohort (24/66 36% vs Mount Gambier rural cohort 5/33 15%) although this result was not significant (p=0.036). Whilst no difference was found in incidence of iron deficiency, statistically more metropolitan FMC patients had received oral

iron replacement (42/43 98% vs 15/21 71% p=0.004) than Mount Gambier rural patients and a trend was noted for a greater rate of intravenous replacement (FMC metropolitan patients 25/43 58% vs Mount Gambier rural patients 5/21 24% p=0.16).

Patient perspectives

Of the 114 patients invited to participate (including 17 opt-outs and 4 return-to-senders) 32 people returned the perceived barrier survey (response rate 29%).

Eighty six percent (24/28) of respondents opined that rural IBD patients have worse quality of health compared with people living in metropolitan areas. Perceived barriers to rural IBD care are shown in **Figure 1**. Access to specialist care was only thought to be adequate by 6/30 (20%) and complications were thought to have been potentially preventable by 14/27 (52%) if access were improved. Communication between the patient's gastroenterology specialist and primary care physician was felt to be poor in only 1/28, however 8/24 (33%) felt that the level of communication had negatively influenced their outcome(s) in the past. Access to multidisciplinary team members was reported to be low (specialist colorectal surgeon 9/29, IBD nurse 3/29, dietician 13/29 and psychologist 6/29). Interventions suggested to be most helpful in enhancing access to specialist gastroenterology care are shown in **Figure 2**.

Rural HCPs' IBD exposure and perspectives

A total of 233 completed questionnaires were obtained from the various HCPs surveyed, with not all participants completing all questions (Figure 3). This achieved an overall response rate of 21%. Demographic details of the cohort are outlined in (Table 3).

Whilst the majority of doctors reported being comfortable and happy to manage IBD patients, the level of comfort varied when asked about using different medical therapies (Table 4).

Nearly all GPs and physicians and half of surgeons order blood tests for monitoring patients on immunomodulators. Sixty percent (90/149) of all doctors reported ordering blood tests on a case by case scenario rather than having a formal protocol.

Good communication from gastroenterologists was reported by 18/19 (95%) IBD nurses, 85/112 (76%) GPs, 19/34 (56%) physicians and 23/43 (53%) surgeons. When asked directly what the level the communication between the gastroenterologist and primary care physician was thought to be, 33/109 (30%) of GPs rated it excellent, 73/109 (67%) satisfactory and 3/109 (3%) poor. Several GPs commented that communication was better with private gastroenterologists than from those in the public system.

The level of support from public outpatient departments in relation to IBD was described as good and satisfactory in 30% of GPs (34/112). Opinions regarding personal experience with public IBD services were varied, whilst approximately half of responding medical practitioners (48/97, 49%) believed that IBD nurses were useful and valuable. A significant proportion of rural doctors however, still preferred to communicate directly with a gastroenterologist (29/53 55% GPs, 7/17 41% physicians and 10/27 37% surgeons).

 Table 1 Disease characteristics and outcomes of the FMC data base rural IBD cohort and metropolitan IBD comparison cohort.

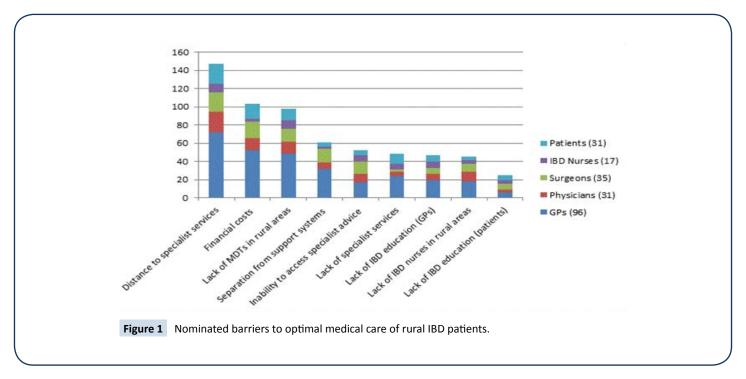
	IBD data base: Rural Cohort	IBD data base: Metropolitan Cohort	P value
Туре	100 data base. Natur conorc	155 data sase. Wetropolitan conort	1 Value
Crohn's Disease	34/53 (64%)	39/65 (60%)	0.705
Ulcerative Colitis	19/53 (34%)	26/65 (40%)	0.705
Indeterminate colitis	0/53 (0%)	0/65 (0%)	1.000
Symptom duration before diagnosis (median) (months)	9	12	0.684
Extra-intestinal manifestations			
Episcleritis	5/53 (9%)	8/66 (12%)	0.771
Erythema nodosum	2/53 (4%)	6/66 (9%)	0.297
Spondyloarthropathy	1/53 (2%)	6/66 (9%)	0.130
Primary sclerosisng cholangitis	4/53 (8%)	5/66 (8%)	1.000
Other extra-intestinal manifestations Addison's disease	2/52/40/\	1/66/20/\	0.500
Idiopathic thrombocytopenic purpura	2/52 (4%) 1/52 (2%)	1/66 (2%) 2/66 (3%)	0.582 1.000
Polymyalgia rheumatica	2/52 (4%)	3/66 (5%)	1.000
Alopecia/vitiligo	2/52 (4%)	4/66 (6%)	0.693
Autoimmune Haemolytic anaemia	2/52 (4%)	3/66 (5%)	1.000
Weight loss prior to diagnosis			
Yes	29/53 (55%)	31/66 (47%)	0.462
No	14/53 (26%)	21/66 (32%)	0.550
Unsure	10/53 (19%)	14/66 (21%)	0.821
Height increase prior to diagnosis			
Yes	3/53 (6%)	5/66 (8%)	0.731
No	11/53 (21%)	11/66 (17%)	0.638
Unsure N/A	3/53 (6%) 36/53 (68%)	1/66 (2%) 49/66 (74%)	0.322 0.541
Diagnosis Investigations	30/33 (06%)	49/00 (74%)	0.541
Colonoscopy	46/53 (87%)	59/66 (89%)	0.777
Flexible sigmoidoscopy	13/53 (25%)	21/66 (32%)	0.4198
Endoscopy	21/53 (40%)	25/66 (42%)	0.852
CT abdomen	17/53 (32%)	37/66 (56%)	0.447
Small bowel x-ay	18/53 (34%)	26/66 (39%)	0.026
MRI	6/53 (11%)	19/66 (29%)	0.024
Practitioner who diagnosed IBD	42/52/720/	54 (CC (000))	0.047
Gastroenterologist GP	42/53 (79%) 5/53 (9%)	54/66 (82%) 4/66 (7%)	0.817 0.509
Surgeon	5/53 (9%)	3/66 (5%)	0.309
Other	1/53 (2%)	4/66 (7%)	0.380
Previous surgery	2/00 (2/0)	., 66 (175)	0.000
Ileal resection	12/53 (23%)	13/66 (20%)	0.821
Duodenal/Jejunal resection	2/53 (4%)	4/66 (6%)	0.691
Colectomy	12/52 (23%)	18/66 (27%)	0.672
Ileostomy or colostomy	11/53 (21%)	19/66 (29%)	0.397
Pouch procedure	2/53 (4%)	5/66 (8%)	0.459
Stricturoplasty	1/53 (2%)	6/66 (9%)	0.044
Drainage of abscess Fistulae repair	9/53 (17%) 13/53 (25%)	12/66 (18%) 12/66 (18%)	1.000 0.498
Medication Use (current or past)	13/33 (23%)	12/00 (10%)	0.490
5 amino-salicylic acid	47/53 (75%)	57/65 (88%)	1.000
Immunomodulator	,55 (7570)	37,03 (33,0)	2.000
Azathioprine	28/53 (73%)	45/63 (71%)	0.668
6MP	8/49 (16%)	7/54 (13%)	0.781
Methotrexate	9/50 (18%)	18/58 (31%)	0.181
Other	00 /	<u></u>	
Hydrocortisone	29/53 (55%)	35/66 (53%)	1.000
Cyclosporin	3/53 (6%)	8/66 (12%)	0.342
Infliximab Adalimumab	17/53 (32%) 12/53 (19%)	24/66 (36%) 12/66 (17%)	0.670 0.647
Number of steroid courses	3	12/00 (17%)	0.982
INUMBER OF STEEDING COURSES	3		0.982

History of Iron deficiency	35/53 (66%)	43/66 (65%)	1.000
Oral replacement	35/35 (100%)	42/43 (98%)	1.000
Iron infusion	17/35 (49%)	25/43 (58%)	0.495
Bone densitometry performed	23/52 (44%)	37/66 (56%)	0.026
Normal	17/23 (74%)	14/37 (39%)	0.009
Mild osteoporosis	5/23 (22%)	8/37 (22%)	1.000
Moderate-severe osteoporosis	1/23 (4%)	7/37 (19%)	0.138
Unsure	2/23 (9%)	8/37 (22%)	0.291
Number of hospitalisations (median)	2	2	0.777
Member of IBD support group	10/53 (19%)	16/66 (24%)	0.512
Family History of IBD	20/52 (38%)	17/66 (26%)	0.012

Table 2 Disease characteristics and outcomes of the rural IBD Mount Gambier cohort and FMC data base metropolitan comparison cohort.

	Rural prospective Cohort	IBD data base: Metropolitan Cohort	P value
Туре			
Crohn's Disease	18/33 (55%)	39/65 (60%)	1.000
Ulcerative Colitis	13/33 (39%)	26/65 (40%)	1.000
Indeterminate colitis	2/33 (6%)	0/65 (0%)	1.000
Symptom duration before diagnosis (median) (months)	6	12	0.684
Extra-intestinal manifestations			
Episcleritis	2/33 (6%)	8/66 (12%)	0.489
Erythema nodosum	2/33 (6%)	6/66 (9%)	0.715
Spondyloarthropathy	3/33 (9%)	6/66 (9%)	1.000
Primary sclerosisng cholangitis	0/33 (0%)	5/66 (8%)	0.166
Other extra-intestinal manifestations			
Addison's disease	1/33 (3%)	1/66 (2%)	1.000
Idiopathic thrombocytopenic purpura	1/33 (3%)	2/66 (3%)	1.000
Polymyalgia rheumatica	2/33 (6%)	3/66 (5%)	1.000
Alopecia/vitiligo	2/33 (6%)	4/66 (6%)	1.000
Autoimmune Haemolytic anaemia	0/33 (0%)	3/66 (5%)	0.549
Weight loss prior to diagnosis			
Yes	18/33 (55%)	31/66 (47%)	1.000
No	11/33 (33%)	21/66 (32%)	1.000
Unsure	4/33 (12%)	14/66 (21%)	0.408
Height increase prior to diagnosis			
Yes	0/33 (0%)	5/66 (8%)	0.166
No 	8/33 (24%)	11/66 (17%)	0.421
Unsure	2/33 (6%)	1/66 (2%)	0.257
N/A	23/33(70%)	49/66 (74%)	0.633
Diagnosis Investigations	22/22/700/	F0/55 (2004)	0.022
Colonoscopy	23/33 (70%)	59/66 (89%)	0.023
Flexible sigmoidoscopy	8/33 (24%)	21/66 (32%) 25/66 (42%)	0.490
Endoscopy CT abdomen	10/33 (30%) 10/33 (30%)	37/66 (56%)	0.510 0.019
Small bowel x-ay	3/33 (9%)	26/66 (39%)	0.013
MRI	1/33 (3%)	19/66 (29%)	0.002
Practitioner who diagnosed IBD	1/33 (3/0)	13/00 (23/0)	0.003
Gastroenterologist	12/33 (36%)	54/66 (82%)	0.0001
GP	8/33 (24%)	4/66 (7%)	0.018
Surgeon	12/33 (36%)	3/66 (5%)	0.0001
Other	1/33 (3%)	4/66 (7%)	0.662
Previous surgery	, , ,		
Ileal resection	7/33 (21%)	13/66 (20%)	1.000
Duodenal/Jejunal resection	3/33 (9%)	4/66 (6%)	0.683
Colectomy	5/33 (15%)	18/66 (27%)	0.214
lleostomy or colostomy	6/33 (18%)	19/66 (29%)	0.329
Pouch procedure	3/33 (9%)	5/66 (8%)	1.000
Stricturoplasty	1/33 (3%)	6/66 (9%)	0.419
Drainage of abscess	7/33 (21%)	12/66 (18%)	0.789
Fistulae repair	10/33 (30%)	12/66 (18%)	0.204

Medication Use (current or past)			
5 amino-salicylic acid	30/33 (91%)	57/65 (88%)	0.746
Immunomodulator			
Azathioprine	17/33 (52%)	45/63 (71%)	0.070
6MP	2/33 (6%)	7/54 (13%)	0.473
Methotrexate	1/33 (3%)	18/58 (31%)	0.001
Other			
Hydrocortisone	6/33 (18%)	35/66 (53%)	0.001
Cyclosporin	0/33 (0%)	8/66 (12%)	0.049
Infliximab	5/33 (15%)	24/66 (36%)	0.036
Adalimumab	2/33 (6%)	12/66 (17%)	0.133
Number of steroid courses	3	2	0.982
History of Iron deficiency	21/33 (64%)	43/66 (65%)	1.000
Oral replacement	15/21 (71%)	42/43 (98%)	0.004
Iron infusion	5/21 (24%)	25/43 (58%)	0.016
Bone densitometry performed	17/33 (52%)	37/66 (56%)	0.680
Normal	6/17 (35%)	14/37 (39%)	1.000
Mild osteoporosis	6/17 (35%)	8/37 (22%)	0.328
Moderate-severe osteoporosis	3/17 (18%)	7/37 (19%)	1.000
Unsure	0/17 (0%)	8/37 (22%)	0.046
Number of hospitalisations (median)	2	2	0.936
Member of IBD support group	7/31 (23%)	16/66 (24%)	1.000
Family History of IBD	9/33 (27%)	17/66 (26%)	1.000

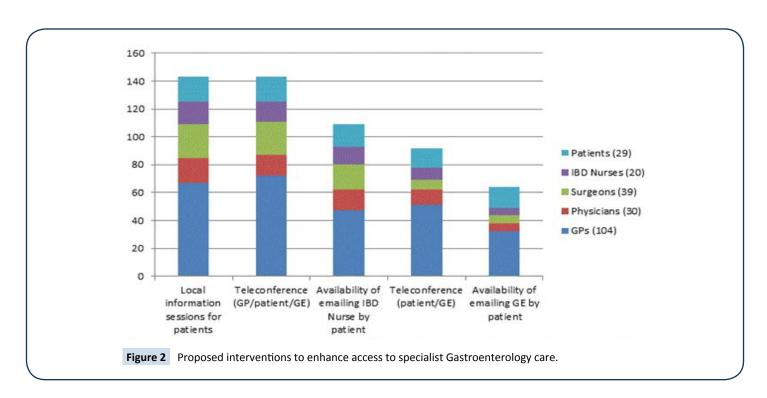


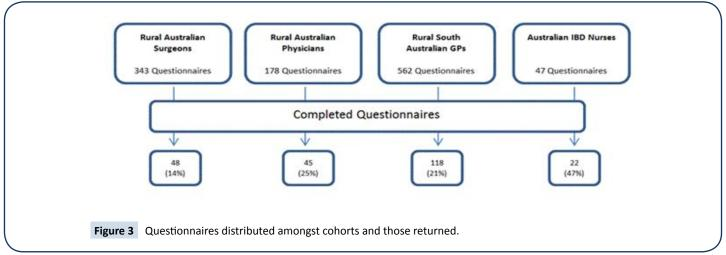
The majority of participants (100% 20/20 IBD nurses, 78% 91/116 GPs, 52% 23/44 physicians and 80% 35/44 surgeons) were supportive of the idea of IBD action plans. GPs commented that they would be particularly useful for the management of acute flares and suggested that they could be incorporated into GP care plans.

With the use of a previously validated screening tool14, the average correct mean score for IBD knowledge was 8.8/11 for GPs, 9.3/11 for surgeons, 9.8/11 for physicians and 10.4/11 for IBD nurses. When asked directly about participants perceived level of IBD knowledge and training, 71/114 63% of GPs felt that they

lacked in this area. This compared with 21/44 48% of surgeons and 10/40 25% of physicians. Of the 71 GPs who felt that they lacked in this area, 34 (48%) reported that this was a barrier to optimal care of this cohort of patients. Workshops, lectures and IBD symposiums focusing on updates in medical management were the most common types of training that were suggested as likely to improve their knowledge.

The majority of participants perceived that outcomes were worse for rural IBD patients compared with their metropolitan counterparts (18/20 90% IBD nurses, 70/96 73% GPs, 23/37 62% physicians and 22/44 50% surgeons). Of those who thought





that rural health outcomes for IBD patients were the same in both groups several GPs, physicians and surgeons reported that this was secondary to the presence of a visiting or resident gastroenterologist in their region.

When given a range of options as examples of proposed barriers for optimal IBD care for rural patients 81% of respondents identified distance to specialist services, lack of local multidisciplinary teams and financial costs of accessing specialist services as the three most important barriers to optimal IBD care for rural patients (Figure 1).

The majority of IBD nurses (15/20 75%) reported that access to specialist IBD care was not adequate in rural areas. Rural doctor's responses were generally evenly divided. Of those who thought that current access was adequate, many reported that they had a visiting or resident gastroenterologist and that access was better in private than in public. Sixty six percent of GPs (63/95) and 78% of physicians (32/41) and surgeons (32/41) felt that some adverse

IBD patient health outcomes could have been prevented if access to specialist IBD care was better.

The level of access to members of a multidisciplinary team at the participants practice or within close proximity varied. Half of GPs (53/114, 46%) had direct access to a specialist colorectal surgeon, while 9/115 (8%) GPs had access to an IBD nurse. This was a similar finding among surgeons and physicians. Direct access to a dietician was available by the majority of all doctors (97/115 84% GPs, 38/42 90% physicians and 32/41 78% surgeons), but only 64% physicians (27/42) and surgeons (28/44) had direct access to a psychologist in their region compared with 87/115 (76%) GPs. Interventions thought to be most helpful in enhancing access to specialist gastroenterology care are shown in Figure 2. Of the doctors who did not list teleconferencing as being helpful, six GPs and two physicians commented that this method was overly time consuming. Others commented that a visiting or resident gastroenterologist in the area would be more helpful.

Table 3 Demographics of IBD nurse and medical practitioner respondents.

	GPs (n=118)	Physicians (n=45)	Surgeons (n=48)	IBD Nurse (n=22)
Gender				
Male	75/117 (64%)	36/42 (86%)	43/47 (91%)	0/22 (0%)
Female	42/117 (36%)	6/42 (14%)	4/47 (9%)	22/22 (100%)
Age				
Years (mean)	48	52	53	48
Training location				
Australia	76/101 (75%)	21/38 (55%)	28/48 (58%)	17/22 (77%)
Overseas	23/101 (23%)	15/38 (39%)	15/48 (31%)	4/22 (18%)
Both	2/101 (2%)	2/38 (5%)	5/48 (10%)	1/22 (5%)
Year of graduation				
Year (median)	1987	1982	1985	1981
Nature of practice				
IBD patients (total)				
<5	68/117 (58%)	14/45 (31%)	20/45 (44%)	0/22 (0%)
5-10	32/117 (27%)	9/45 (20%)	15/45 (33%)	1/22 (5%)
10-20	13/117 (11%)	5/45 (11%)	7/45 (16%)	0/22 (0%)
20-50	4/117 (3%)	12/45 (27%)	3/45 (7%)	0/22 (0%)
>50	0/117 (0%)	5/45 (11%)	0/45 (0%)	21/22 (95%)
IBD patients per month				
<1	48/117 (41%)	16/45 (36%)	22/46 (48%)	0/21 (0%)
1-5	65/117 (56%)	13/45 (29%)	21/46 (46%)	1/21 (5%)
5-10	3/117 (2.5%)	8/45 (17.5%)	2/46 (4%)	1/21 (5%)
>10	1/117 (0.5%)	8/45 (17.5%)	1/46 (2%)	19/21 (90%)
Location of care				
Inpatient	0/115 (0%)	3/40 (8.5%)	3/26 (12%)	0/21 (0%)
Outpatient	56/115 (49%)	5/40 (12.5%)	0/26 (0%)	5/21 (24%)
Both	59/115 (51%)	32/40 (80%)	23/26 (88%)	16/21 (76%)
Attitudes to care of IBD patients				
Comfortable	73/106 (69%)	23/35 (91%)	26/42 (62%)	21/21 (100%)
Uncomfortable	33/106 (31%)	3/35 (9%)	16/42 (38%)	0/21 (0%)
Referral to specialist				
Always	58/113 (51%)	6/32 (19%)	18/45 (40%)	N/A
Often	39/113 (35%)	7/32 (22%)	14/45 (31%)	N/A
Sometimes	15/113 (13%)	19/32 (59%)	13/45 (29%)	N/A
Never	1/113 (1%)	0/32 (0%)	0/45 (0%)	N/A

Discussion

This is the first study to simultaneously describe data regarding disease outcomes of rural IBD patients compared with their urban counterparts, rural practitioner IBD experience and knowledge and perceived barriers to optimal care of rural IBD patients from the perspective of both rural HCPs and patients.

Whilst the majority of our surveyed cohort identified rural IBD patients as having worse healthcare outcomes than their metropolitan counterparts, our data is the first of its kind to report no statistically significant differences in key IBD health outcomes such as disease complications, hospitalizations, surgery and steroid use. Certainly, in other areas of medicine such as cerebrovascular disease, alcohol and smoking rates and rates of hospitalization and falls, Australians living in regional and remote areas generally have poorer health than those living in major cities [14-16]. These current data is reassuring as

despite sentiments from key stakeholders reflecting perceived negative outcomes due to their rural location, the barriers that may exist have not been shown to result in this conclusion. There was, however, variance in clinical practice with respect to methotrexate, iron replacement and hydrocortisone therapy as well as access to small bowel imaging and MRI and access to specialist gastroenterologist for diagnosis.

Tertiary referral centers have noted that a large burden of IBD exists outside of the metropolitan area, with rural patients accessing a substantial portion of metropolitan based services [17]. This was highlighted in an IBD Nurse study which demonstrated that in the 2011 period, non-metropolitan patients represented 498 of the 1211 patients on an IBD data base (41%), and were responsible for 2441 (49.6%) of the occasions of service[9]. Rural areas however, are regions where specialist gastroenterology services are absent and consequently the majority of long-term care is carried out by rural general practitioners, surgeons and physicians. Despite this,

Vol. 2 No. 2: 16

Table 4 General Practitioner comfort with discrete therapies for IBD.

How comfortable are you at initiating/directing/using? (1 = extremely comfortable to 5= extremely uncomfortable)					
	1	2	3	4	5
Maintenance therapy (agent not specified) (n=117)	24 (20.5%)	37 (31.5%)	26 (22%)	23 (20%)	7 (6%)
Therapy for acute flare (agent not specified) (n=117)	14 (12%)	39 (33%)	30 (26%)	32 (27%)	2 (2%)
Steroids (n=116)	18 (15.5%)	50 (43%)	29 (25%)	16 (14%)	3 (2.5%)
Immunomodulators (n=117)	9 (8%)	14 (12%)	32 (27%)	33 (28%)	29 (25%)
Biologic agents (n=114)	9 (8%)	11 (9.5%)	12 (10.5%)	24 (21%)	58 (51%)

our data show that IBD exposure for individual rural practitioners is marginal with only a small proportion of total practice devoted to this field. Consequently, given the relative lack of exposure to IBD, the risk of deskilling and decline in confidence in managing this cohort in the outpatient setting with the use of various IBD therapies is high. This issue was highlighted by Tan et al who reported 37% of rural and metropolitan GPs in SA were uncomfortable with IBD management and 71% uncomfortable with the use of immunomodulators [18].

In addition to improving individual primary care physician training, practitioner support from gastroenterologists and specialist services is vital to maintain outpatient care. Whilst access to specialist services appeared be to be satisfactory in regions with resident or visiting gastroenterologists in our study, many regions in rural Australia (and other countries) do not have this luxury.

Despite many rural and remote initiatives over recent years, the health needs of many rural residents, both in Australia and overseas, are still not adequately met. Geographical location (accessibility to and availability of appropriate health services) and rural and remote environments (including socioeconomic status, lifestyles, and indigeneity) are undoubtedly the hallmark characteristics of rural and remote Australia and impact on health outcomes [19], with the presence of distance being the major impediment to accessing health care. Evidence indicates that there is no one model capable of overcoming identified barriers and servicing the health needs of diverse rural and remote communities, but rather service models must vary in order to take account of the specific geographical, social, economic and cultural contexts that differentiate the many rural and remote communities [19]. Models should also be guided by the resident medical workforce and community members who are key stakeholders in the care of rural IBD patients, in addition to specialist service providers, which is what our study has endeavored to do.

Respondents in our study identified teleconferencing and regional information sessions as potential worthwhile interventions in the future designed to overcome these perceived barriers of access and distance to specialized services and associated downfalls of obtaining this (financial cost and lack of personal support systems). Although, telehealth and telemedicine (the real time delivery of health and medical services at a distance between two or more locations using technology-assisted communications) have been widely used in Australia over recent years, evidence to date, shows that the utilization of this strategy remains patchy [19] with barriers existing in the domains of time economics (a point shared by a proportion of our respondents) funding priorities, infrastructure, and training [18]. Information sessions in region areas was the second intervention supported by our respondents, surprisingly given that this (lack of education) was

not highlighted as one of the three most important barriers to care. Additionally, IBD action plans were acknowledged as a potential important tool. There is a near complete absence of IBD action plans available in the literature highlighted by a recent systematic review [20]; however, coincidentally we have devised an evidence based tool [21], which is freely available to download from online IBD support groups and this should be actively promoted.

The strengths of this study consist of the inclusion of opinions from a wide variety of stakeholders and the collection of both quantitative disease outcome data and qualitative participant perspective data, which has not been found in the literature. Each cohort has different roles in the management of rural IBD and consequently their opinions in addition to patient perspectives and data regarding practitioner exposure to and knowledge of IBD are invaluable. The study is also one of the first to collect data regarding this issue, which is vital to determine if and how interventions may be introduced that would aid in over-coming potential barriers and optimise care of this cohort in the long term.

We wish to acknowledge however, the limitations of the study. Whilst we matched urban IBD patients with rural IBD patients on the tertiary hospital data base, it could well be argued that rural patients who had been seen by the urban tertiary clinic were not representative of all rural IBD patients. The study was also hampered by low response rates from health care professionals and rural IBD patients. The numbers of rural patients recruited to the study may not have been enough to demonstrate variances of outcome between them and their urban counterparts.

In conclusion, our study is the first to compare IBD outcomes between a rural and metropolitan cohort. Whilst reassuringly, there were no significant difference in disease the gross outcomes of complications, hospitalisations, surgery and steroid use between cohorts, variance in clinical practice with respect to methotrexate and iron replacement therapy and access to small bowel imaging and MRI was found, suggesting that care is indeed unequal and that improvements might yield better outcomes. Furthermore, barriers to optimal care have been identified by key stakeholders, which should be viewed as areas for improvement. These data can be used to guide the development of appropriate interventions to enable equality of access and quality of care for patients with IBD living in regional and remote locations.

Acknowledgements

Alice Bennett received non-directed funding from Janssen Australia. We wish to thank Ruth Prosser, Sarah Clark and the Hawkins Medical Clinic for assistance in the distribution of questionnaires.

References

- PricewaterhouseCoopers Australia (PwC) (2013) Improving Inflammatory Bowel Disease care across Australia.
- Pallis AG, Vlachonikolis IG, Mouzas I A (2002) Assessing healthrelated quality of life in patients with inflammatory bowel disease, in Crete, Greece. BMC Gastroenterology 2: 1-15.
- 3 Gibson PR, Iser J (2005) Inflammatory bowel disease. Australian Family Physician. 34(4): 233-237.
- 4 Ekbom A, Helmick C, Zack M, Adami HO (1991) The epidemiology of inflammatory bowel disease: a large, population-based study in Sweden. Gastroenterology 100: 350-358.
- 5 Blanchard JF, Bernstein CN, Wajda A, Rawsthorne P (2001) Smallarea variations and sociodemographic correlates for the incidence of Crohn's disease and ulcerative colitis. American Journal Epidemiology 154: 328-335.
- 6 Soon IS, Molodecky NA, Rabi DM, Ghali W, Barkema H, et al. (2012) The relationship between urban environment and the inflammatory bowel diseases: a systematic review and meta-analysis. BMC Gastroenterology 12:51.
- 7 Mahmud N, Weir DG (2001) The urban diet and Crohn's disease: is there a relationship? European Journal Gastroenterology Hepatology 13: 93-95.
- 8 Tezel A, Dokmeci G, Eskiocak M, Umit H, Soylu A (2003) Epidemiological features of ulcerative colitis in Trakya, Turkey. The Journal of International Medical Research 31(2): 141-148.
- 9 Leach P, De Silva M, Mountifield R, Edwards S, Chitti L, et al. (2013) The effect of an inflammatory bowel disease nurse position on service delivery. Journal of Crohn's Colitis 8: 370-374
- 10 Weizman AV, Nguyen GC (2013) Interventions and targets aimed at improving quality in inflammatory bowel disease ambulatory care. World Journal Gastroenterology 19(38): 6375-6382.

- 11 Buzza C, Ono SS, Turvey C, et al. (2011) Distance is relative: unpacking a principal barrier in rural healthcare. Journal of General Intern Medicine 26 Suppl 2: 648-654.
- 12 http://www.aihw.gov.au/rural-health-rrma-classification.
- 13 Leong RW, Lawrance IC, Ching J, Cheung C, Fung S, et al. (2004) Knowledge, quality of life, and use of complementary and alternative medicine and therapies in IBD: a comparison of Chinese and Caucasian patients. Digestive Diseases and Sciences 49(10): 1672-1676.
- 14 Australian Institute of Health and Welfare (2010) Cardiovascular medicines and primary health care: a regional analysis. Canberra:
- 15 Australian Institute of Health and Welfare (2010) A snapshot of men's health in regional and remote Australia. Canberra: AIHW.
- 16 http://www.aihw.gov.au/WorkArea/DownloadAsset. aspx?id=6442459022
- 17 Tan M, Holloway RH, Lange K, Andrews JM (2012) General practitioners knowledge of, and attitudes to Inflammatory Bowel Disease. Internal Medicine Journal 42 (7): 801-807.
- 18 Moffatt JJ, Eley DS (2014) Barriers to the up-take of telemedicine in Australia a view form providers. Rural and Remote Health 11: 1581-2011.
- 19 Humphreys J, Wakerman J (2013) rimary health care in rural and remote Australia: achieving equity of access and outcomes through national reform. A discussion paper.
- 20 Bennett AL, Munkholm P, Andrews JM (2015) Tools for primary care management of inflammatory bowel disease: Do they exist? World J Gastroenterol 21: 4457-4465.
- 21 Bennett AL, Buckton S, Lawrance I, Leong R, Moore G, et al. (2015) Ulcerative colitis outpatient management: Development and evaluation of tools to support primary care practitioners. Intern Med J 45:1254-1266.